Development as Diffusion: Manufacturing Productivity and Sub-Saharan Africa's Missing Middle

Alan Gelb, Christian J. Meyer, and Vijaya Ramachandran

Abstract

We consider economic development of Sub-Saharan Africa from the perspective of slow convergence of productivity, both across sectors and across firms within sectors. Why have "productivity enclaves", islands of high productivity in a sea of smaller low-productivity firms, not diffused more rapidly? We summarize and analyze three sets of factors: First, the poor business climate, which constrains the allocation of production factors between sectors and firms. Second, the complex political economy of business-government relations in Africa's small economies. Third, the distribution of firm capabilities. The roots of these factors lie in Africa's geography and its distinctive history, including the legacy of its colonial period on state formation and market structure.

JEL Codes: D24, L25, O11, O14

Keywords: Productivity, Manufacturing, Dualism, Firms, Africa.



Working Paper 357 February 2014

Development as Diffusion - Manufacturing Productivity and Sub-Saharan Africa's Missing Middle

Alan Gelb Center for Global Development

Christian J. Meyer Center for Global Development

Vijaya Ramachandran Center for Global Development

Forthcoming in The Oxford Handbook of Africa and Economics: Context and Concepts, edited by Célestin Monga and Justin Yifu Lin. Also published as UNU-WIDER Working Paper WP/2014/042, UNU-WIDER, Helsinki, Finland.

All authors: Center for Global Development, 2055 L Street NW, Fifth Floor, Washington, DC, 20036. Alan Gelb: agelb@cgdev.org; Christian J. Meyer: cmeyer@cgdev.org; Vijaya Ramachandran: vramachandran@cgdev.org (corresponding author). We are grateful to Célestin Monga, Nancy Birdsall, Michael Clemens, Louise Fox, Alvaro González, Leonardo Iacovone, Justin Yifu Lin, Margaret McMillan, Todd Moss, Gaël Raballand, Enrique Rueda-Sabater, Justin Sandefur, Finn Tarp, Gaiv Tata, and seminar participants at the Center for Global Development and the authors conference at the National School of Development at Peking University, implemented with UNU-WIDER, for thoughtful comments and suggestions. We thank Sneha Raghavan for research assistance and Anna-Mari Vesterinen for editorial help. All remaining errors are ours.

CGD is grateful for contributions from the Australian Department for Foreign Affairs, Trade, and Development, the William and Flora Hewlett Foundation, and the Danish Ministry of Foreign Affairs in support of this work.

Alan Gelb, Christian J. Meyer, and Vijaya Ramachandran. 2014. "Development as Diffusion - Manufacturing Productivity and Sub-Saharan Africa's Missing Middle." CGD Working Paper 357. Washington, DC: Center for Global Development.

http://www.cgdev.org/publication/development-diffusion-manufacturing-productivity-and-a fricas-missing-middle-working

Center for Global Development 2055 L Street., NW Washington, DC 20036

202.416.4000 (f) 202.416.4050

The Center for Global Development is an independent, nonprofit policy research organization dedicated to reducing global poverty and inequality and to making globalization work for the poor. Use and dissemination of this Working Paper is encouraged; however, reproduced copies may not be used for commercial purposes. Further usage is permitted under the terms of the Creative Commons License.

www.cgdev.org

The views expressed in CGD Working Papers are those of the authors and should not be attributed to the board of directors or funders of the Center for Global Development.

Contents

1.	Introdu	action	1					
2	Literature review							
3	Is SSA different?							
4	Why do factors of production not move to reduce productivity imbalances in Africa							
	4.1	The business climate	7					
	4.2	Business-government relations in SSA's small markets	9					
	4.3	Firm ownership and management capacity	.11					
5	5 Conclusion							
R	References							
A	Appendix A: Figures							

1. Introduction

This chapter considers the economic development of Sub-Saharan Africa (SSA) from the perspective of slow convergence of productivity, both across sectors and across firms within sectors. Why have 'productivity enclaves', islands of high productivity in a sea of smaller low-productivity firms, not diffused more rapidly to create the 'middle' so frequently observed to be missing in (SSA)'s economies? Why have productive firms not led a process of equalizing growth, absorbing land and labor to employ a larger share of the workforce? At SSA's current rates of formal job creation, low-productivity service, and largely informal household businesses will need to keep absorbing workers indefinitely (Fox and Gaal 2008).

Development economists have long recognized that large cross-country differences in output per capita between rich and poor countries cannot be explained simply by varied accumulation of physical and human capital. Instead, they largely reflect differences in an unmeasured productivity residual, usually expressed as total factor productivity (TFP). Efforts to explain large differences in levels and change of this residual have moved beyond analysis at the aggregate level to include studies of productivity differences between sectors and, more recently, between heterogeneous firms within single sectors.

In a productivity-centered view of economic development, dating back at least to Clark (1940) and Lewis (1954), progress is marked by a process of convergence. Production factors, notably labor but also capital and land, migrate from 'traditional' low-productivity sectors and firms towards 'modern' or higher-productivity activities. In this paper, we take stock of the literature and see how SSA economies have fared in this process. We focus on the manufacturing sector and on firms within the manufacturing sector, because its growth has long been argued to play a special role in this convergence process (Kaldor 1966; Cornwall 1977; Rodrik 2013). That does not mean, however, that firms in other high-productivity sectors, particularly services, should be neglected.

Seeing economic development simply as a process of factor allocation assigns a somewhat passive role to the firms and entrepreneurs expected to grow the modern parts of the economy. Convergence towards the upper end of the productivity spectrum can equally be seen as a process of *diffusion*, wherein the economic agents driving the high productivity parts of the economy actively extend the reach and scope of their businesses until they encompass the bulk of the economy—and ultimately increase economic growth and output per capita. Who are these agents? How do they obtain the capital and the capabilities, including skills, knowledge, and management capacity to build and grow high-productivity firms? How do the business environment and the political economy of state-business relations in SSA affect their incentives to compete, grow and invest—domestically and across borders in SSA? Can these factors help explain the 'missing middle' of SSA's economies?

We approach these questions with a mix of firm survey results, country case studies and more anecdotal evidence. Section 2 provides an overview of literature relating economic development to productivity convergence across both sectors and firms. Section 3 considers factors from the literature in the context of Africa. While every country is different, some features are widely shared. In particular, many economies in Africa are still poor, unequal, and slow to initiate a process of convergence at the sector level. Across firms, we find that the manufacturing sector tends to have a high dispersion of labor productivity.

Section 4 considers three sets of factors that have contributed to slow productivity convergence. They are interrelated, with roots in SSA's distinctive geography as well as the historical processes that have shaped the polities and economies of today.

First, we analyze distortions caused by a poor business climate, which can constrain the allocation of factors between sectors and firms in ways that can delay productivity convergence. In extreme cases, an economy can be reduced to a combination of subsistence activities and a few high-productivity enclaves, such as offshore oil wells that operate within their own security and regulatory environments.

Second, we address the political economy of the complex and often difficult relations between government and business in small concentrated SSA economies. In this context, we consider the incentives to reform the business climate. On the side of government, one strand of analysis argues that the distinctive historical process of SSA state formation has not created strong incentives for states to develop the social contracts needed to underpin effective states or to acquire the capabilities needed for effective management of the economy. As a compounding factor, the small size of most SSA economies has led to high concentrations of market power and to powerful groups, often with close relationships to governments and an interest in preserving the status quo. This has resulted in high de facto barriers to entry and expansion and has thus slowed efforts to reform.

A third influence on convergence is 'agency', the characteristics of few leading firms, and the processes through which they have acquired their knowledge of market opportunities and production. History has left many SSA countries with a highly unequal distribution of domestic management and commercial expertise that is often heavily concentrated within particular groups. This imbalance has further complicated state-business relations and slowed the diffusion of modern business methods and technologies.

Section 5 concludes.

2 Literature review

The consensus view in development economics is that the large cross-country differences in output per worker, most commonly measured in gross domestic product (GDP) per capita, cannot fully be explained by the accumulation of physical and human capital. The remaining productivity residual has been approached at three levels: at the macroeconomic level, through examining sectoral patterns, and by considering the causes of productivity differences between individual firms.

At the macroeconomic level, the standard neoclassical growth framework attributes the remaining output differences to an unmeasured residual called TFP or multi-factor productivity (MFP). The relative importance of factor accumulation and productive efficiency in explaining whether a country is rich or poor has been the subject of much debate. The change and levels of this 'measure of our ignorance' (Abramovitz 1956: 11) has been conceptualized in a range of different models, including as the adoption of new

¹ The consensus view appears to be that the productivity residual typically accounts for 50 per cent or more of cross-country differences. Hall and Jones (1999) decompose differences at the level of output per worker between the United States (US) and Niger in 1988, and largely attribute the 35-fold difference to a productivity residual. More recently, Jones and Romer (2010) revisit the 'Kaldor facts' (Kaldor 1961) and find that less than half of cross-country differences in per capita GDP can be explained by measured inputs.

production technology, international knowledge spillovers, and technological diffusion (Grossmann and Helpman 1991; Aghion and Howitt 1992; Parente and Prescott 1994).²

By comparing cross-sectoral differences between poor and rich countries, we can relate the productivity literature to classic models of structural change, in which output and employment slowly shift away from the primary sectors (traditional agriculture, fishing, and mining) into the manufacturing sector and finally into services (Clark 1940; Lewis 1954; Chenery 1960; Kuznets 1966; Baumol and Bowen 1966). The characteristics of this process can be summarized by a few well-established empirical facts:³ The share of agriculture in economic output or employment tends to decrease with economic development; that of services tends to increase. The output and employment shares of the manufacturing sector tend to follow an inverse U-shaped curve, first increasing and then falling as income rises. The movement of economic activity from agriculture to higher-productivity manufacturing tends to be associated with episodes of faster economic growth.

In this process of structural transformation, the composition of a country's exports plays an important role. Johnson et al. (2010) compare African countries today with historical cases of countries that were similarly poor or institutionally weak, but managed to sustain rapid growth. In almost all cases, they find that growth is associated with an increase in manufactured exports. The potential importance of the manufacturing-export link is mirrored in Hausmann et al. (2007), who measure the productivity level associated with a country's export basket and find a positive relationship between the initial level of export sophistication relative to income and the subsequent rate of economic growth. Lederman and Maloney (2012) have challenged the interpretation of this result as supporting highly selective policy, arguing that including the share of investment in GDP or a measure of export concentration eliminates the impact of export sophistication on growth. Nevertheless, the confluence of these factors suggests that increasing shares of progressively more advanced manufactured exports has been associated with sustained growth processes.

Considering countries at higher income levels, where service sector growth dominates, Bernard and Jones (1996a, 1996b) examine the role of inter-sector productivity differences in aggregate productivity convergence. In 14 Organisation for Economic Co-operation and Development (OECD) countries, they find significant differences in TFP growth rates between sectors. They argue that productivity convergence in the service sector, combined with a declining share of manufacturing in total value added, likely contributes to aggregate productivity convergence.

Even within narrowly-defined industries, productivity differences across firms and across countries appear to be large and persistent, and more recent research has relaxed the assumption of homogenous firms within sectors. Baily and Solow (2001) summarize studies of industrialized countries conducted by the McKinsey Global Institute, which find a large degree of variation even within narrow manufacturing industries across six countries. For the US, Syverson (2004) finds that even at the narrow four-digit Standard Industrial Classification level, total factor productivity for plants at the 90th percentile of the

² Klenow and Rodríguez-Clare (1997) summarize some of the literature that has emerged in response to the 'neoclassical revival', most importantly following the seminal empirical contribution by Mankiw et al. (1992), who find that a Solow model augmented with human capital can explain 78 per cent of income per capita differences across countries. Easterly and Levine (2001) review the growth accounting literature and establish central empirical facts. Caselli's (2005) development accounting exercise offers an excellent literature survey and provides a useful analytical framework. Finally, Hsieh and Klenow (2010) point to some of the open questions in the literature.

³ Herrendorf et al. (2013) offer a recent synthesis of the structural transformation literature.

productivity distribution is on average almost two times as high as for plants at the 10th percentile. Bartelsman et al. (2013) analyze firm-level data from the US and seven other countries in Western and Central Europe. They confirm large within-industry dispersion in total factor productivity and establish an even larger dispersion in labor productivity.⁴

Research has started to bridge the gap between firm-level productivity differences and aggregate TFP.⁵ Restuccia and Rogerson (2008) model how distortions in the allocation of production factors across heterogeneous firms can have an impact on aggregate output. Hsieh and Klenow (2009) argue that the higher dispersion of productivity across firms in single industries in China and India reflects greater misallocation of resources relative to the US. The dispersion in allocative efficiency across firms can be an important driver of aggregate productivity because factors are essentially 'bottled up' within less productive firms.

Drawing on the seminal contribution of Lucas (1978), which considers the effect of different levels of entrepreneurial and management 'talent' on the size of firms, Bartelsman et al. (2013) analyze the relationship between firm size and productivity and the impact of firmlevel distortions on aggregate output. In the absence of firm-specific distortions, factors of production will be allocated to the most productive firms. The largest firms in an industry will be the most productive, causing the weighted average level of productivity to be greater than average firm-level productivity. The size-productivity relationship is stronger in more advanced countries, which they suggest is a result of a less distorted business environment. If, however, policy-induced distortions are abundant, they will impede the factor allocation process and affect aggregate productivity through firm selection.

Distortions have an even stronger negative impact if they are correlated with firm size and visibility, encouraging productive firms to 'fly beneath the radar screen'. However, if some firms with privileged positions can negotiate special deals that reduce distortions, the result could also be a missing middle with smaller, less productive firms coexisting with a set of more productive, yet constrained firms.

The literature suggests several factors that resonate with conditions in SSA's manufacturing sector that could hold back a more rapid convergence of productivity. We turn to some of them below.

3 Is SSA different?

SSA does not lack productive sectors and firms, even in its low-income economies. Some are in the extractive sectors and reflect specific natural resource endowments of mineral and hydrocarbon deposits. Some other sectors with high labor productivity, such as public utilities and finance, have low employment generation potential. However, Kenya's agribusiness firms rank among the world's most competitive—in an industry that requires

⁴ Syverson (2011) surveys the empirical literature on measured productivity differences across firms.

⁵ Restuccia and Rogerson (2013) provide a recent survey of the literature that links aggregate productivity to the allocation of production factors across firms.

sophisticated production technology and logistics. The country's M-Pesa payments system has become a world leader in cell-phone banking. Even economies with very problematic business environments have a limited number of highly-productive firms. The SAB-Miller beer factory in South Sudan is reportedly very efficient and employs a workforce of over 400, of which almost all are South Sudanese nationals. It is also the only larger-scale private firm in the whole country. As further described below, in many countries firms with apparently high productivity (apparently because measured productivity may partly reflect monopoly profits) coexist with sectors and subsistence enterprises with very low productivity.⁶

Most of SSA's economies still have large shares of output and employment in the agricultural sector, which has far lower average productivity than the agricultural sector in rich countries (Timmer 1988). Global agricultural productivity growth has accelerated over the last decades (Block 2010) but SSA's overall agricultural productivity has lagged far behind the rest of the world. Over the last decades, emerging economies such as Brazil, Mexico and Indonesia have experienced positive structural change where large increases in agricultural labor productivity coincided with a falling share of agricultural employment. With the exception of South Africa, many economies in SSA have seen their average agricultural labor productivity either increase slowly or stagnate (Senegal, Zambia). Agriculture's employment share increased in Zambia and Nigeria between 1990 and 2005 (McMillan and Rodrik 2011). The gap in agricultural labor productivity to the rest of the world has increased even further.

Despite the reforms that SSA countries have undergone since the structural adjustment phase of the late 1980s, McMillan and Rodrik (2011) find that between 1990 and 2005, Africa's structural change ran counter to the expected pattern of structural convergence. In contrast to rapidly-growing Asian countries, labor moved from high- to low-productivity activities. They also show that economies with a revealed comparative advantage in extractives are at a disadvantage. The larger the share of natural resources in exports, the smaller is the scope of productivity-enhancing structural change. Even though 'enclave' extractive sectors may have high labor productivity, they cannot absorb the surplus labor from agriculture; much of this has thus moved into low-productivity services. More recent data suggests that there may be a turnaround, with a positive growth contribution from structural change over 2005–10 (McMillan 2013). Even so, over the long term, globalization appears not to have fostered a desirable pattern of structural change in SSA. Figure 1 in the Appendix illustrates the diverging longer-term trajectories of sectoral productivity and employment shares in Zambia and Mexico.

This convergence failure has left SSA countries with high levels of inequality in inter-sectoral productivity. To estimate the dispersion in sectoral labor productivity, we calculate a Gini coefficient of sectoral productivity based on national accounts data, weighted by sector employment shares. We find a high sectoral dispersion in Africa. Excluding Mauritius, the Gini coefficient averaged about 0.5 in 2005, relative to about 0.35 for other regions. Figure 2 in the Appendix (left panel) illustrates the strong negative correlation between economywide productivity and inequality of inter-sectoral productivity.

⁶ Modern, high-productivity business is not confined to manufacturing. Tourism, for example, has been SSA's fastest-growing export. The obstacles to its growth resemble those for the manufacturing sector, including costly logistics, heavy regulation, and limited access to land (Christie et al. 2013).

⁷ SSA's Gini would be even higher if allowance is made for the exceptionally high level of unemployment in South Africa; including the unemployed as a zero-productivity sector boosts South Africa's productivity Gini from below 0.3 to over 0.4, relatively high for a middle income country (See Figure 2 in the Appendix, left panel, point ZAF-A). Data for these calculations comes from McMillan and Rodrik (2011).

Comparable firm-level data on the evolution of productivity distributions over long periods of time is lacking for SSA countries, but cross-sectional comparisons based on recent data suggest a high degree of dispersion, both within the formal manufacturing sector and between the formal manufacturing sector and the rest of the economy. As an indication of the dispersion within the formal sector, we use firm-level data from the World Bank Enterprise Surveys project to calculate a Gini coefficient of value added per worker.⁸ As would be expected, intra-sectoral dispersion is lower than inter-sectoral dispersion, but firm-level productivity Gini coefficients are still relatively high for the surveyed SSA countries (Figure 2 in the Appendix, right panel).⁹ To a large extent, SSA's formal manufacturing sector appears to be dominated by a limited number of larger firms with higher labor productivity that coexists with a 'long tail' of lower-productivity firms.

Further evidence of productivity dispersion comes from comparing manufacturing labor productivity and labor cost per employee with overall levels of income, measured by GDP per capita. Given their low levels of income, we would expect SSA economies to exhibit both low labor productivity levels and low levels of labor costs relative to richer comparators. We find that this is generally the case, and especially in Ethiopia where labor costs are low relative to other African countries. At the same time, firm-level survey data suggest that formal manufacturing firms in Africa are generally both more productive in terms of value-added per employee and higher-paying than firms in other regions after adjusting for levels of GDP per capita. Henya and Bangladesh, for example, are not too different in their levels of GDP per capita, but both labor productivity and labor cost per employee are far higher in Kenyan firms than in those in Bangladesh. Henyan firms than in those in Bangladesh.

Söderbom and Teal (2004) consider a similar question for Ghana. They show that firms face a steeply upward-sloping labor cost schedule as they grow larger. This constrains their growth and forces workers to find employment in small informal firms, which in turn contributes to a more dualistic economy. One explanation could be the scarcity of skills needed to work in large firms; another could be a tacit agreement to share part of the productivity rents with employees to maintain industrial peace. Gelb et al. (2013) do not find a distinctive size-labor-cost effect when comparing formal SSA manufacturing firms with those in comparator countries, but find that employee costs increase somewhat faster in response to increased labor productivity in SSA countries than in others. This, together with generally high levels of manufacturing labor productivity in SSA relative to GDP per capita, confirms the general thrust of the Söderbom-Teal hypothesis that the manufacturing sector (or at least parts of it) demonstrates productivity-enclave-like characteristics.¹² This is

⁸ Calculations in this paragraph are based on a harmonized dataset of 15,108 firms in 41 countries across SSA, surveyed in 2006-11. Data comes from the World Bank Enterprise Survey project and covers formal manufacturing firms with more than five employees.

⁹While the pattern conforms to a general tendency for productivity dispersion to be higher for manufacturing sectors in lower-income countries, much of that tendency is due to the overwhelming concentration of SSA countries in the low-income range. SSA Gini coefficients remain high after removing a number of countries where outlier observations of implausibly high-productivity firms might have caused the Gini to be excessively large.

¹⁰ See Gelb et al. (2013) for further details. They find that labour costs are 84 per cent higher than expected on the basis of GDP per capita and including a range of size and sector dummies. Introducing labour productivity as an additional variable reduces the 'Africa effect' by half but still leaves a substantial and significant markup relative to other developing regions.

¹¹ The difference in real employee costs per worker relative to poorer comparators reduces somewhat when account is taken of the higher price levels in SSA as shown by purchasing power parity indices, but this still leaves the formal manufacturing sector as a productivity and pay enclave relative to the rest of the economy.

¹² These patterns could of course reflect large sampling differences between the Enterprise Surveys in SSA and other countries, if the former selected larger firms. However, in every size category the average SSA firm is

confirmed by Iacovone et al. (2013) who find that SSA manufacturing firms, at any age, tend to be about 20 to 24 per cent smaller than firms in other regions of the world. SSA firms that start small remain small, rather than converging towards the missing middle.¹³

High firm productivity dispersion should, ceteris paribus, be reflected in the labor market through wages. ¹⁴ In the absence of strongly redistributive fiscal policy, high wage dispersion could then lead to higher measured income (and consumption) inequality. At the macro level, this association seems to hold for SSA. Cross-section data on inequality conform reasonably well to an inverted U-shaped curve when SSA countries are excluded. Inequality is higher in middle-income countries, notably those in Latin America, than in either rich or poor countries. SSA does not conform well to this global pattern. Measured inequality is higher than in other low-income countries, with Gini coefficients comparable to those in Latin America despite SSA's far lower income levels (Figure 3 in the Appendix). ¹⁵, ¹⁶

4 Why do factors of production not move to reduce productivity imbalances in Africa?

We consider three sets of factors that slow the diffusion of productivity. We start with the business climate, which imposes high external costs that may not be uniformly distributed across firms. Then we move on to an examination of the often complex business-government relations in SSA's small markets. Finally, we consider the role of firm ownership structures and the unequal distribution of management and technical capacity.

4.1 The business climate

Empirical research, anecdotal evidence, and the perceptions of firm owners and managers suggest that the business climate matters to productivity as well as to the survival and growth of firms.

Constraints imposed by the business climate, such as power outages and the burden of regulation, are recognized as 'major' or 'serious' by most SSA firms. Self-reported losses associated with power outages can amount to more than 10 per cent of sales in some countries. Concern over power supply is no less in larger firms because of the very high cost

smaller than its counterpart abroad. It is therefore unlikely that this constitutes the reason for the observed differences.

¹³ Firm-level survey responses on the business environment, including access to finance and land, and the availability of power supply and skilled labour, have some explanatory power in explaining this difference, as do foreign ownership, export status of the firm, startup size and the size of the market. However, even after controlling for these variables, about 60 per cent of the size gap between SSA firms and those in other countries remains unexplained.

¹⁴ Faggio et al. (2010) provide a recent empirical study of the link between wage inequality and productivity dispersion for a panel of firms in the United Kingdom (UK).

¹⁵ SSA distributions are also usually measured on the basis of consumption expenditures, which tend to reduce levels of inequality relative to measures based on income as in Latin America.

¹⁶ Even South Africa, with its large formal economy, is notably unequal. Its formal economy coexists with a very low productivity 'survivalist' informal economy and unemployment estimated at around 30 per cent of the labour force. Its structural characteristics are reflected in very high levels of income inequality, especially when measured on the basis of pre-tax market income and excluding highly redistributive transfers that account for about three per cent of GDP and two-thirds of the income of the poorest quintile of the population (Woolard and Leibbrandt 2010). Its market income Gini coefficient has been estimated at 0.77 (Finn et al. 2012), above comparably measured Ginis for other countries known for their high inequality.

of self-generated power. Behind power, bad transport networks emerge as a second infrastructure concern. Around one-third of firms cite transportation as a major or severe constraint. Firms also report having to pay bribes to get things done. On average across firm surveys in SSA, around 40 per cent of firms confirmed that these practices were common, with fewer in South SSA and more in other countries, including Kenya where the share exceeded 60 per cent.

Transport costs not only reflect problems in the supply of physical infrastructure, but also more complex political economy issues related to the business environment. In many SSA ports, cargo dwell times are about two weeks, compared to under a week in Asia, Europe, and Latin America (Beuran et al. 2012). Long dwell times are not just the result of port inefficiency but may be linked to businesses' inventory management practices: Cargo is sometimes purposely left at the port when the cost of clearing it immediately is high. There are storage-cost savings, especially when firms cannot immediately sell their imported goods. Terminal operators may also benefit from longer dwell times by receiving informal payments. Positive examples exist: In Durban, a strong domestic private sector with global trade interests and a government willing to support the business sector have helped to reduce dwell times.

Several studies indicate the adverse impact of business climate distortions for productivity. Eifert et al. (2008) distinguish between 'factory-floor' productivity and overall productivity. They define 'gross' value added as sales less the cost of raw materials, and 'net' value added includes external costs such as power, transport, licensing fees, and bribes. SSA firms appear substantially less productive, relative to firms in comparator countries, when these 'indirect costs' are included. Kenyan firms, for example, have about the same factory floor productivity as firms in China but only about half of the overall productivity. Harrison et al. (2012) conclude similarly that the productivity of SSA firms is not less than that of firms in other countries once allowance is made for the quality of the business climate. All of these studies should be qualified to the extent that, as discussed above and in the next section, many larger firms probably reap monopoly rents because of high shares in small domestic markets.

Costly business climates, if they impact similarly on all firms, will reduce investment and growth in general, both for small and large firms and for all sectors. They can be very costly, but there is no reason why they should create significant differences between firms. The long-run equilibrium productivity and size distributions could be either less dispersed or more dispersed. However, to the extent that inputs of non-traded goods reflect difficulties in providing essentials like power, transport, as well as security, and enforceable contracts, SSA could be relatively worse at producing non-traded goods and services than other regions. Transactions-intensive firms are therefore crowded out. When costs imposed by the business climate are very high, there is a tendency for economies to degenerate into a large number of subsistence enterprises and very few productive enclaves that are able to survive. One extreme example for this would be Equatorial Guinea, which ranks 166 out of 189 in the 2014 World Bank's Doing Business composite index but has a highly dynamic offshore oil sector that is not dependent on non-traded goods and services.¹⁷

Policy uncertainty may be as problematic a factor for firms as the average level of the business climate. Hallward-Driemeier et al. (2010) find high degrees of variability in firm-

¹⁷ Within the formal manufacturing sector, there is also a tendency for the ratio of value added to sales to be higher in SSA, suggesting that firms are less able to use the market to improve efficiency through sub-contracting and outsourcing.

level responses to business surveys, suggesting that intra-country variation in business conditions can be larger than inter-country differences. Rather than dealing with predictable—if costly—de jure or de facto policies, firms face a series of unpredictable deals that create high levels of uncertainty and reduce growth. Smaller firms are less likely than large firms to believe that the implementation of policies is consistent and predictable. Firms with the capacity to become large or more capital intensive are therefore likely to do so if they have preferential access to deals to accommodate the uncertainty of policy implementation.

In sum, the burden of a bad business climate does not fall uniformly on all sectors or businesses within sectors. The manufacturing sector is crowded out more than other sectors that are less dependent on non-traded inputs. Within the manufacturing sector, it appears that there is a missing middle as well. Subsistence firms are immune while very big have the capacity and bargaining power to 'deal'. To the extent that this is the case, the formal middle will be squeezed out.¹⁸

4.2 Business-government relations in SSA's small markets

SSA's often ambivalent relations between business and government have been shaped by factors with inter-related roots in its geography and history. Populations are sparse, with inhabitants often scattered far from the coast. Its small economies are still sparser, with output per square kilometer only about eight per cent that of India or China.¹⁹

SSA's states are also relatively new, with artificial borders set in the colonial period. Following the decision of the Organization of African Unity to endorse existing borders rather than open up a contentious process of redrawing them, they have been maintained almost without exception since independence. Herbst (2000) argues that the process of SSA state formation, a very different one from the classic European model as set out by Tilly (1990) and others, has reduced incentives to invest in state capacity. Throughout a thousand-year struggle to survive, European states had to develop effective institutions to raise fiscal revenue to fund armies and defend their territory. Taxation led to representation and social contracts of mutual accountability between states and their citizens. With low population density, open land frontiers and frozen borders, SSA states have not faced such a Darwinian struggle to survive and so have not developed comparable institutions of underpin state capacity and accountability.

While the nuances in this thesis can be debated, including the contribution of their respective colonial experiences (Acemoglu et al. 2001; Robinson 2002), the combination of small market size and low capacity has reduced the attractiveness of African countries to potential investors outside resource sectors. Combining rankings for GDP and business climate (measured by the Doing Business composite index), only eight SSA states make it into the top 100 of 173 countries. Of the bottom 50, 38 are African; the rest are mostly microstates or countries with very problematic governance conditions and special circumstances such as Afghanistan.

¹⁸ This is not only true for the manufacturing sector. Services similarly may have a missing middle: 'Investment in [Zambian] tourism has been stifled by high costs in terms of both time and money and the lack of predictability of licensing and administrative requirements to open and operate a tourism business. [As a result] two thirds of hospitality establishments remain unclassified and many inhabit the informal economy' (Cattaneo 2007: 214).

¹⁹ Even in small densely populated countries like Rwanda or Burundi income density does not approach that of India or China. It is of course higher in small island economies like Mauritius and Cape Verde.

Not surprisingly, competition is limited in many SSA product markets. In World Bank Enterprise Survey data for the formal sector in Kenya, the five largest firms accounted for 58 per cent of total value added. In the Mozambique survey, even after excluding the five largest firms in the sample, the next five accounted for 47 per cent of residual value added. Older Enterprise Survey data asked firms to classify themselves as 'influential' or 'not influential' in terms of their relationships with government. The former self-reported market shares for their main products as around 40 per cent but even the latter group reported substantial market shares, probably because of limited market integration within individual countries. Detailed enterprise maps constructed for Tanzania, Zambia, Ghana, and Ethiopia (Sutton and Kellow 2010; Sutton and Kpentey 2012; Sutton and Olomi 2012; Sutton and Langmead 2013) analyze the origins of key capabilities by focusing on the 50 most significant firms in the economy. Typically, each sub-sector is dominated by a handful of firms with a very small number responsible for the bulk of exports in every significant product category.

Weak capacity and monopoly power bear on the question raised by Bräutigam et al. (2002) of why business-government partnerships to foster growth are so rare in SSA. Echoing the conclusion of Himbara (1994) for Kenya, they find that the capabilities of the state matter a great deal for the ability to implement a pro-growth strategy. Even a pro-business, democratically-elected government in Zambia in the early 1990s did little to improve business-government relations, while in Zimbabwe the presence of an authoritarian government meant that only 'state elites' could survive in the private sector.²⁰

It is not clear that consultative mechanisms have helped to improve business climate conditions for firms in general. Page (2013) offers an assessment of the Presidential Investors' Advisory Councils established in 2001 with the support of the World Bank and International Monetary Fund (IMF). These public-private co-ordination mechanisms were expected to let leaders hear from successful businesses, identify constraints to investment, generate recommendations for action, and reinforce and accelerate policy reform. While the assessment is not entirely negative, on balance the councils have advanced little in their main objectives, failing to secure sufficient engagement and initiative from either the government or investor side. In those few cases where the process led to specific recommendations, these have not been taken up.

These studies suggest that many countries have been locked into a low-level business climate equilibrium sustained by the incentives faced by key participants. On the side of firms, small markets and monopoly rents confer an additional advantage on the big players, with bargaining power reinforcing the asymmetry of the business climate. 'Influential' firms, including many that have benefitted from decades of import substitution policy, are more prone to lobby governments, including preserving local market power. Larger firms also have rents to share between owners, employees, and public officials. Even apparently profitable larger firms will not grow rapidly in small markets and they may find it hard to surmount the 'export productivity hurdle' because measures of their productivity are exaggerated by monopoly profits on domestic sales (van Biesebroeck 2005).

On the side of governments, as explained below, in many countries the business sector does not have strong natural political constituencies. Emery (2003) notes that the regulatory system is often used to control the productive sectors and is structured to ensure that most

10

-

²⁰ Bräutigam et al. (2002) note the counter-example of Mauritius, where business and government came together to boost economic performance. For a survey of state-business relationships and the (limited) empirical research on Africa see contributions in te Velde (2010, 2013).

firms are in violation of at least some regulation. Nugent (1995) describes the example of successive Ghanaian regimes that were open to foreign investment but significantly less enthusiastic about the creation of a broad-based, indigenous private sector because wealthy indigenous businessmen were viewed as potential political rivals. The government's ambiguity about private sector development was also reflected in public opinion polls that showed Ghanaians to be enthusiastic about democracy but less positive on market-based reforms (Bratton et al. 2001). Business has thus been left more vulnerable to swings in public policy and dependent on maintaining close relationships with government, eroding the impact of already weak competition policy.²¹

4.3 Firm ownership and management capacity

A number of factors that constrain the convergence of productivity operate at the firm level. We focus on the ownership of larger-scale manufacturing firms, including the role of entrepreneurship and business networks, and on management capacity.²² History has bequeathed SSA a distinctive legacy in these areas, although naturally there are variations across countries and over time. In some countries, the private sector has been seen as 'alive, doing well, and owned by the government'.²³ In many others, foreign investors and ethnic minorities of European, Asian, or Middle Eastern descent play a dominant role in the leading firms or sectors, a pattern of concentrated ownership with a long historical basis that in some cases predates the colonial period.

Ethnically-based business networks are of course not an exclusively SSA phenomenon; they are prominent in many countries, including in emerging industrial powers in Asia. Nevertheless, the dominance of minority-owned business in commodities trade was recognized early on by Bauer (1954).²⁴ Several studies, including Himbara (1994) for Kenya and Fafchamps (2001), address the question for industry, as do a number of enterprise surveys of the formal manufacturing sector. These show that a few minority-owned firms often account for a disproportionately large share of overall value added. Surveys for 14 countries showed that minority-owned firms produced 50 per cent or more of total value added, and more than 80 per cent in Guinea, Tanzania, and Kenya.²⁵ Sutton's enterprise maps for four countries show how modest is the role of indigenous private owners in the more advanced parts of industry. Only 51 of 200 leading firms started up as domestic privately-owned firms, 57 evolved from trading enterprises, 63 were foreign-owned (in some cases with state participation) and 29 were state enterprises. Especially in East Africa, the domestic private business sector appears to be overwhelmingly dominated by non-African

²¹ For an in-depth study of the state of competition and particular policies and cases see Ellis and Singh (2010).

²² We do not discuss human capital as labour input in the production process and its impact on firm productivity or aggregate outcomes.

²³ The words of a USAID mission analysing Malawi's private sector, cited in Harrigan (2001: 38).

²⁴ In this context, we consider minority groups that are originating from outside the continent. In countries like Vietnam, in the Andean region, or in parts of Southern Africa, indigenous minorities are in fact highly disadvantaged.

²⁵ Indigenous firms are those that are black African-owned, including by black African majority shareholders or black Africans from other countries in Africa (Ramachandran et al. 2009). For Kenya, anecdotal evidence on top incomes supports the proposition that economic opportunities are unequally distributed; many of the richest Kenyans appear to be from ethnic minority groups or connected to the families of Kenya's Presidents.

minorities, and while the picture is somewhat more balanced in Ethiopia²⁶ and Ghana, on average only about 17 per cent of the firms are owned by indigenous African entrepreneurs.

Significant differences exist between minority-owned and indigenous firms. The latter are significantly smaller at startup and grow more slowly than those owned by minority entrepreneurs.²⁷ Minority entrepreneurs show an advantage over indigenous entrepreneurs in terms of education and work experience, as well as social background: surveys show that Asian entrepreneurs were between five and ten times more likely to have parents in the same line of business as indigenous African entrepreneurs (Ramachandran et al. 2009). Minority entrepreneurs often belong to communities that have dominated external trade and commercial relationships for generations and that have built networks and credit relationships spanning countries and sometimes continents. Some operate within family-owned groups that have diversified across sectors, partly in response to the limits to growth created by small market size. Many of SSA's firms have come about through the transformation of 'merchant capital' into 'industrial capital'. SSA, unlike China, has largely not benefitted from diaspora-driven investment in technology and management expertise.²⁸

Minority entrepreneurs play a positive role in the growth of the local private sector. They bring in skills, financial resources, networking channels, and knowledge of products and markets.²⁹ They benefit from trust-based network relationships that can compensate for shortcomings in the business climate to provide finance and knowledge and substitute for weak contract enforcement. Like multinationals, family groups can diversify against country risk more easily than indigenous investors. These are powerful advantages—and as emphasized by Hausmann et al. (2008), agents facing less binding constraints are more likely to survive and thrive. On the other hand, beyond some point, minority ownership can have negative side-effects. An ownership structure dominated by a few industrial-trading groups can further reduce competition in small markets, engender public distrust, and stir populist policies that increase country risk and deter investment and entry. The absence of a natural political constituency for these investors also makes more difficult the emergence of a secure broad-based business coalition.

Patterns of ownership and control can also impact on convergence through their effect on the management practices of firms. While Lucas (1978) modeled the distribution of firm size and productivity as reflecting differences in entrepreneurial skills, until recently it has not been possible to test the model because of the lack of an index of management capability that did not directly draw on measures of firm performance. Bloom and van Reenen (2007) address this gap with a survey tool that measures management practices in 18 dimensions covering operations, monitoring, targets, and incentives.³⁰ They find that average management scores vary greatly across countries, and that they are correlated with income and aggregate productivity. Management scores also differ across firms within individual industries and countries and account for about 25 per cent of productivity differences

²⁶ Ethiopia is distinctive, with a higher proportion of indigenous ownership; nevertheless the ownership structure of its industrial firms is highly unbalanced in terms of ethnicity (Mengistae 2001). Page (2013) notes the 'history of deep distrust between [Ethiopian] business and government' (p. 29).

²⁷ The picture is different for the few indigenous firms that reach the stage of being able to diversify into other SSA countries; they also grow more rapidly than local indigenous firms.

²⁸ For China, Dinh et al. (2013) note the central role of Chinese expatriate investors in building the capacity of domestic firms (p. 472).

²⁹ Bräutigam (2003), relying on anecdotal evidence, argues that Chinese business networks have generated positive spillovers in Mauritius.

³⁰ The surveys initially covered firms in France, Germany, the US, and the UK, but now include detailed data from about 15,000 firms in 30 countries including developing countries in Asia, Latin America, and SSA. Background material and full survey data is available from worldmanagementsurvey.org.

holding a number of other variables constant. Through a controlled experiment, firms that were helped to improve management scores achieved substantial productivity gains, suggesting a causal relationship (Bloom et al. 2013). Detailed SSA -specific results are not yet available, but average management scores for Ethiopia, Ghana, Kenya, Tanzania, and Zambia fall substantially below the score for India, which itself scores far lower than high-income countries.

Several factors make it less likely that poorly managed firms will be forced out of business. Low levels of competition, measured economy-wide as well as reported by firm managers, are associated with poorer management practices. More restrictive labor market practices affect management quality by placing constraints on human resource management as well as by causing frictions in the hiring and firing of managers themselves. Government-owned firms are poorly managed, often being shielded from competitive pressures through subsidies, preferential regulatory treatment, or preferential access to value chains. Family, rather than professional, management also plays a role in reducing management quality and productivity, even for family-owned firms. Weak rule of law makes it less likely that managerial positions will be given to non-family members, effectively limiting the span of management control. This in turn constrains the expansion of productive firms and allows low-productivity firms to survive. These factors, as set out by Bloom and van Reenen (2007), are all relevant for most SSA economies.

5 Conclusion

Just as SSA can learn from developing regions that have experienced more widespread structural transformation, the African development experience offers insights that may be valuable for other parts of the developing world and the discipline of Economics.

SSA's slow rate of productivity growth and structural transformation partly reflects slow productivity convergence both at sector and at firm level. Some of the research surveyed in this paper is still in the process of being applied to Africa. The available evidence suggests that a number of factors are responsible, and that while every country has its particularities, there are common threads that characterize most experiences. They have roots in Africa's geography and its distinctive history, including the legacy of its colonial period on state formation and market structure, as well as on the highly uneven distribution of human capital among its population. These factors have contributed to a political economy that has sustained a poor and high-cost business climate which has both constrained the productivity of individual firms and slowed productivity convergence.

None of these factors are immutable. Both history and geography are evolving in response to demographic, technological, and regulatory changes. Rapid population growth and urbanization are reducing land-to-labor ratios. That puts pressure on African governments to shift their economies towards manufacturing industry for better jobs and growth. The rapid spread of information and communication technology is breaking down distance barriers, at least in some dimensions. Trade reform and progress on regional economic integration, though slow, is helping to break down market barriers.

The political economy of the private sector is also evolving, with growth in larger-scale African entrepreneurship, including a number of emerging trans-Africa businesses. This can

help to complement foreign investment as well as strengthen the power of domestic business constituencies. Given the political power of established interests, it may be that a two-track policy along the lines of those implemented by Malaysia or Mauritius is more feasible for some African countries than across-the-board reforms. Any approach will need to open up opportunities for indigenous businesses as well as for foreign and minority firms, and be complemented by measures to strengthen the business climate and access to skills and management capacity.

References

- Abramovitz, M. (1956). 'Resource and Output Trends in the United States since 1870'. American Economic Review, 46(2): 5–23.
- Acemoglu, D., S. Johnson, and J.A. Robinson (2001). 'The Colonial Origins of Comparative Development: An Empirical Investigation'. *American Economic Review*, 91(5): 1369–401.
- Aghion, P., and P. Howitt (1992). 'A Model of Growth through Creative Destruction'. *Econometrica*, 60(2): 323–51.
- Baily, M.N., and R.M. Solow (2001). 'International Productivity Comparisons Built from the Firm Level'. *Journal of Economic Perspectives*, 15(3): 151–72.
- Bartelsman, E., J. Haltiwanger, and S. Scarpetta (2013). 'Cross-Country Differences in Productivity: The Role of Allocation and Selection'. *American Economic Review*, 103(1): 305–34.
- Bauer, P.T. (1954). West African A Study of Competition, Oligopoly and Monopoly in a Changing Economy. Cambridge: Cambridge University Press.
- Baumol, W.J. and W.G. Bowen (1966). Performing Arts: The Economic Dilemma; a Study of Problems Common to Theater, Opera, Music, and Dance. New York: Twentieth Century Fund.
- Bernard, A.B. and C.I. Jones (1996a). Productivity and Convergence across U.S. States and Industries'. *Empirical Economics*, 21(1): 113–35.
- Bernard, A.B. and C.I. Jones (1996b). 'Comparing Apples to Oranges: Productivity Convergence and Measurement across Industries and Countries'. *American Economic Review*, 86(5): 1216–38.
- Beuran, M., M.H. Mahihenni, G. Raballand, and S. Refas (2012). 'The Impact of Demand on Cargo Dwell Time in Ports in SSA'. Policy Research Working Paper 6014. Washington, DC: World Bank.
- Block, S. (2010). 'The Decline and Rise of Agricultural Productivity in Sub-Saharan Africa Since 1961'. NBER Working Paper 16481. Cambridge: NBER.
- Bloom, N., B. Eifert, A. Mahajan, D. McKenzie, and J. Roberts (2013). 'Does Management Matter? Evidence from India'. *Quarterly Journal of Economics*, 128(1).
- Bloom, N., and J. Van Reenen (2007). 'Measuring and Explaining Management Practices Across Firms and Countries'. *Quarterly Journal of Economics*, 122(4): 1351–408.
- Bratton, M., P. Lewis, and E. Gyimah-Boadi (2001). 'Constituencies for Reform in Ghana'. *Journal of Modern African Studies*, 39(02): 231–59.
- Bräutigam, D. (2003). 'Close Encounters: Chinese Business Networks as Industrial Catalysts in Sub-Saharan Africa'. *African Affairs*, 102(408): 447–67.
- Bräutigam, D., L. Rakner, and S. Taylor (2002). 'Business Associations and Growth Coalitions in Sub-Saharan Africa'. *Journal of Modern African Studies*, 40(04): 519–47.
- Caselli, F. (2005). 'Accounting for Cross-Country Income Differences'. In Aghion, P. and S. Durlauf (eds), *Handbook of Economic Growth, Volume* 1A. Amsterdam: Elsevier.
- Cattaneo, O. (2007). 'Tourism: Unfulfilled Promise'. In Mattoo, A. and Lucy Payton (eds), Services Trade and Development: The Experience of Zambia. New York and Washington, DC: Palgrave Macmillan and World Bank.
- Chenery, H.B. (1960). 'Patterns of Industrial Growth'. *American Economic Review*, 50(4): 624–54.
- Christie, I., L. Twining-Ward, E. Fernandes, and H. Messerli (2013). *Tourism in Africa: Harnessing Tourism for Growth and Improved Livelihoods*. Washington, DC: World Bank.
- Clark, C. (1940). The Conditions of Economic Progress. London: Macmillan.
- Cornwall, J. (1977). Modern Capitalism: Its Growth and Transformation. New York: St. Martin's Press.
- Dinh, H.T., T.G. Rawski, A. Zafar, L. Wang, and E. Mavroeidi (2013). Tales from the Development Frontier: How China and Other Countries Harness Light Manufacturing to Create Jobs and Prosperity. Washington, DC: World Bank.

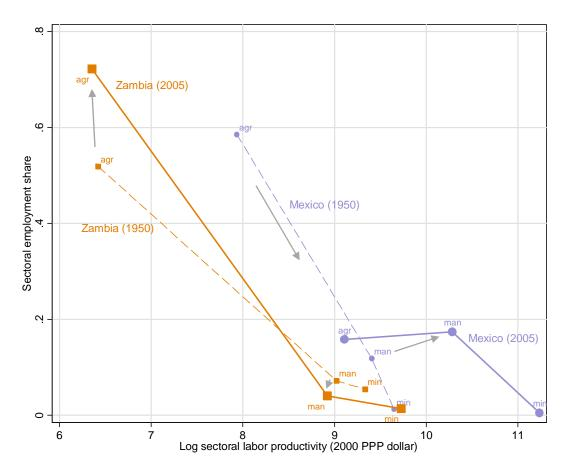
- Easterly, W. and R. Levine (2001). 'It's Not Factor Accumulation: Stylized Facts and Growth Models'. *World Bank Economic Review*, 15(2): 177–219.
- Eifert, B., A. Gelb, and V. Ramachandran (2008). 'The Cost of Doing Business in Africa: Evidence from Enterprise Survey Data'. World Development, 36(9): 1531–46.
- Ellis, K. and R. Singh (2010). 'Assessing the Economic Impact of Competition'. ODI Research Report. London: ODI.
- Emery, J.J. (2003). 'Governance and Private Investment in Africa'. In van de Walle, N., N. Ball, and V. Ramachandran (eds), *Beyond Structural Adjustment: The Institutional Context of African Development*. New York: Palgrave Macmillan.
- Fafchamps, M. (2001). 'The Role of Business Networks in Market Development in Sub-Saharan Africa'. In Aoki, M. and Y. Hayami (eds), Communities and Markets in Economic Development. Oxford University Press.
- Faggio, G., K.G. Salvanes, and J. Van Reenen (2010). "The Evolution of Inequality in Productivity and Wages: Panel Data Evidence". *Industrial and Corporate Change*, 19(6): 1919–51.
- Finn, A., M. Leibbrandt, and E. Wegner (2012). 'Policies for Reducing Income Inequality and Poverty in South Africa'. In Hofmeyr, J. (ed.), *Transformation Audit 2011: From Inequality to Inclusive Growth: South Africa's Pursuit of Shared Prosperity in Extraordinary Times.* Cape Town: Institute for Justice and Reconciliation.
- Fox, L. and M.S. Gaal (2008). Working Out of Poverty: Directions in Development. Washington, DC: World Bank.
- Gelb, A., C.J. Meyer, and V. Ramachandran (2013). 'Does Poor Mean Cheap? A Comparative Look at Africa's Industrial Labour Costs'. Working Paper 325. Washington, DC: Center for Global Development.
- Grossman, G.M. and E. Helpman (1991). 'Quality Ladders in the Theory of Growth'. Review of Economic Studies, 58(1): 43–61.
- Hall, R.E. and C.I. Jones (1999). Why Do Some Countries Produce So Much More Output Per Worker than Others?'. *Quarterly Journal of Economics*, 114(1): 83–116.
- Hallward-Driemeier, M., G. Khun-Jush, and L. Pritchett (2010). 'Deals versus Rules: Policy Implementation Uncertainty and Why Firms Hate It'. NBER Working Paper 16001. Cambridge, MA: NBER.
- Harrigan, J. (2001). From Dictatorship to Democracy: Economic Policy in Malawi 1964–2000. Farnham: Ashgate.
- Harrison, A.E., J.Y. Lin, and L.C. Xu (2012). Performance of Formal Manufacturing Firms in Africa'. In Dinh, H.T. and G.R.G. Clarke (eds). *Performance of Manufacturing Firms in Africa: An Empirical Analysis*. Washington, DC: World Bank.
- Hausmann, R., J. Hwang, and D. Rodrik (2007). 'What You Export Matters'. *Journal of Economic Growth*, 12(1).H: 1–25.
- Hausmann, R., B. Klinger, and R. Wagner (2008). 'Doing Growth Diagnostics in Practice: A 'Mindbook'. CID Working Paper 117. Cambridge, MA: Center for International Development at Harvard University.
- Herbst, J. (2000). States and Power in Africa: Comparative Lessons in Authority and Control. Princeton, NJ: Princeton University Press.
- Herrendorf, B., R. Rogerson, and Á. Valentinyi (2013). 'Growth and Structural Transformation'. NBER Working Paper 18996. Cambridge, MA: NBER.
- Himbara, D. (1994). Kenyan Capitalists, the State and Development. Boulder, CO: Lynne Rienner Publishers.
- Hsieh, C.-T. and P.J. Klenow (2009). 'Misallocation and Manufacturing TFP in China and India'. *Quarterly Journal of Economics*, 124(4): 1403–48.
- Hsieh, C.-T. and P.J. Klenow (2010). 'Development Accounting'. *American Economic Journal: Macroeconomics*, 2(1): 207–23.

- Iacovone, L., V. Ramachandran, and M. Schmidt (2013). 'Stunted Growth: Why Don't African Firms Create More Jobs?'. Policy Research Working Paper 6727. Washington, DC: World Bank.
- Johnson, S., J.D. Ostry, and A. Subramanian (2010). 'Prospects for Sustained Growth in Africa: Benchmarking the Constraints'. IMF Staff Papers 57 (1) (April): 119–71.
- Jones, C.I. and P.M. Romer (2010). 'The New Kaldor Facts: Ideas, Institutions, Population, and Human Capital'. *American Economic Journal: Macroeconomics*, 2(1): 224–45.
- Kaldor, N. (1961). 'Capital Accumulation and Economic Growth'. In Lutz, F.A. and D.C. Hague (eds), *The Theory of Capital*. New York: St. Martin's Press.
- Kaldor, N. (1966). Causes of the Slow Rate of Economic Growth in the UK. London: Cambridge University Press.
- Klenow, P. and A. Rodríguez-Clare (1997). 'The Neoclassical Revival in Growth Economics: Has It Gone Too Far?'. In Bernanke, B.S. and J. Rotemberg (eds), *NBER Macroeconomics Annual 1997*. Cambridge: MIT Press.
- Kuznets, S. (1966). *Modern Economic Growth: Rate, Structure, and Spread.* New Haven: Yale University Press.
- Lederman, D. and W.F. Maloney (2012). Does What You Export Matter? In Search of Empirical Guidance for Industrial Policies. Washington, DC: World Bank.
- Lewis, W.A. (1954). 'Economic Development with Unlimited Supplies of Labour'. *Manchester School*, 22(2): 139–91.
- Lucas, R.E. (1978). 'On the Size Distribution of Business Firms'. *Bell Journal of Economics*, 9(2): 508–23.
- Mankiw, N.G., D. Romer, and D.N. Weil (1992). 'A Contribution to the Empirics of Economic Growth'. *Quarterly Journal of Economics*, 107(2): 407–37.
- McMillan, M. (2013). 'The Changing Structure of Africa's Economies'. Background paper African Economic Outlook 2013. Unpublished.
- McMillan, M. and D. Rodrik (2011). 'Globalization, Structural Change and Productivity Growth'. In Bacchetta, M. and M. Jansen (eds), *Making Globalization Socially Sustainable*. Geneva: WTO Publications.
- Mengistae, T. (2001). 'Indigenous Ethnicity and Entrepreneurial Success: Some Evidence from Ethiopia'. Policy Research Working Paper 2534. Washington, DC: World Bank.
- Milanovic, B.L. (2013). 'All the Ginis Dataset'. (Updated June 2013). Available online at http://go.worldbank.org/9VCQW66LA0 (accessed 14 January 2014).
- Nugent, P. (1995). Big Men, Small Boys, and Politics in Ghana: Power, Ideology, and the Burden of History, 1982–1994. London and New York: Frances Pinter.
- Page, J. (2013). 'Industrial Policy in Practice: Africa's Presidential Investors' Advisory Councils'. Paper presented at UNU-WIDER Conference Learning to Compete: Industrial Development and Policy in Africa. Unpublished draft.
- Parente, S.L. and E.C. Prescott (1994). 'Barriers to Technology Adoption and Development'. *Journal of Political Economy*, 102(2): 298–321.
- Ramachandran, V., A. Gelb, and M. Kedia Shah (2009). *Africa's Private Sector: What's Wrong with the Business Environment and What to Do About It.* Washington, DC: Center for Global Development.
- Restuccia, D. and R. Rogerson (2008). Policy Distortions and Aggregate Productivity with Heterogeneous Establishments'. Review of Economic Dynamics, 11(4): 707–20.
- Restuccia, D. and R. Rogerson (2013). 'Misallocation and Productivity'. Review of Economic Dynamics, 16(1): 1–10.
- Robinson, J.A. (2002). 'States and Power in Africa by Jeffrey I. Herbst: A Review Essay'. Journal of Economic Literature, 40(2): 510–19.
- Rodrik, D. (2013). 'Unconditional Convergence in Manufacturing'. *Quarterly Journal of Economics*, 128(1): 165–204.

- Söderbom, M. and F. Teal (2004). 'Size and Efficiency in African Manufacturing Firms: Evidence from Firm-Level Panel Data'. *Journal of Development Economics*, 73(1): 369–94.
- Sutton, J. and N. Kellow (2010). *An Enterprise Map of Ethiopia*. London: International Growth Centre.
- Sutton, J. and B. Kpentey (2012). An Enterprise Map of Ghana. London: International Growth Centre.
- Sutton, J. and G. Langmead (2013). *An Enterprise Map of Zambia*. London: International Growth Centre.
- Sutton, J. and D. Olomi (2012). An Enterprise Map of Tanzania. London: International Growth Centre.
- Syverson, C. (2004). Product Substitutability and Productivity Dispersion'. Review of Economics and Statistics, 86(2): 534–50.
- Syverson, C. (2011). 'What Determines Productivity?'. *Journal of Economic Literature*, 49(2): 326–65.
- te Velde, D.W. (ed.) (2010). Effective State-Business Relations, Industrial Policy and Economic Growth. London: ODI.
- te Velde, D.W. (ed.) (2013). *State-Business Relations and Industrial Policy*. London: DFID-ESRC Growth Research Programme.
- Tilly, C. (1990). Coercion, Capital, and European States: AD 990-1990. Cambridge, MA: Basil Blackwell.
- Timmer, P. (1988). 'The Agricultural Transformation'. In Chenery, H.B. and T.N. Srinivasan (eds), *Handbook of Development Economics*, Volume 1. Amsterdam: Elsevier.
- van Biesebroeck, J. (2005). 'Exporting Raises Productivity in Sub-Saharan African Manufacturing Firms'. *Journal of International Economics*, 67(2): 373–91.
- Woolard, I. and M. Leibbrandt (2010). 'The Evolution and Impact of Unconditional Cash Transfers in South Africa'. SALDRU Working Paper 51. Cape Town: Southern Africa Labour and Development Research Unit, University of Cape Town.

Appendix A: Figures

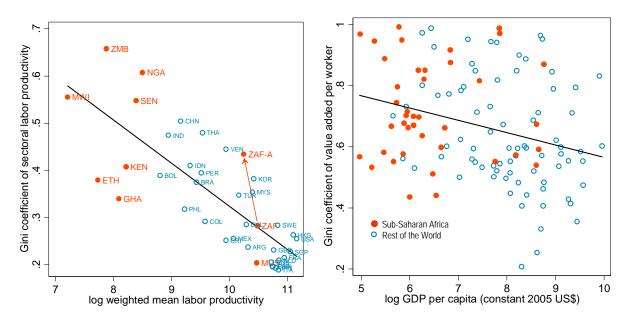
Figure 1: Labor productivity and employment share for selected sectors, Zambia and Mexico



Notes: agr = Agriculture; man = Manufacturing; min = Minerals.

Source: Authors' calculations, based on McMillan and Rodrik (2011).

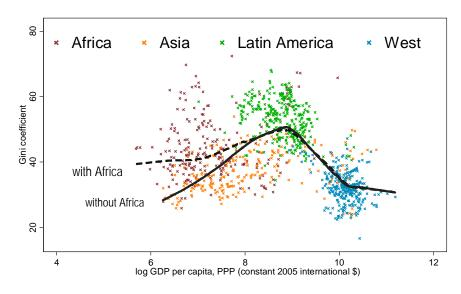
Figure 2: Gini coefficient of weighted productivity distribution vs. average productivity based on macro data (left panel); Gini coefficient of value added per worker and GDP per capita based on firm survey data (right panel)



Note: Point ZAF-A calculated by adjusting South Africa's productivity distribution for unemployment, assuming zero labor productivity for the unemployed.

Source: Authors' calculations, based on McMillan and Rodrik (2011), Statistics South Africa, and World Bank Enterprise Surveys.

Figure 3: Gini coefficients of income and consumption inequality vs. GDP per capita (1950-2011)



Note: All years shown; Eastern Europe excluded. Line is a locally-weighted regression plot (bandwidth=0.6) Source: Milanovic, 2013.